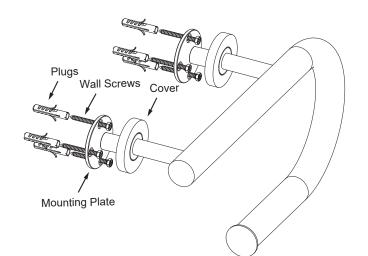
GRAB BARS SERIES

KARTNERS

BATHROOM ACCESSORIES+

GRAB BAR WITH PAPER HOLDER

8289110L

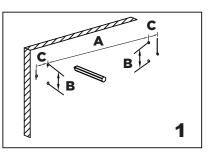


Tools required for installation				
		c		
Level	Pencil	Wrench		
		TITITI		
Screwdriver	Drill	Hammer		

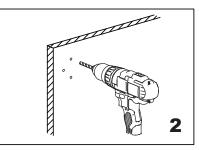
A=Plate TOP holes center to center distance B=Plate TOP hole to BOTTOM hole distance C=Plate TOP/BOTTOM holes to MID hole distance

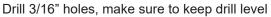
	Sizes (Inches/mm)			
Product Code	A	В	С	
8289110	8 3/4"/220	1 3/4″/45	1″/22.5	
8289110L	8 3/4"/220	1 3/4″/45	1″/22.5	

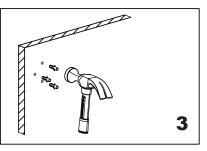
Fig.1



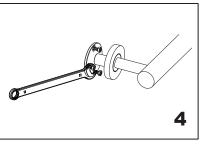
Mark (on the wall) locations of plugs through mounting plate using a pencil, refer to Fig.1



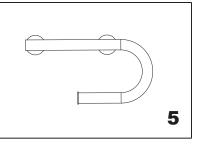




Insert plugs into drilled holes, using a hammer to tap the plugs in, be careful not to break tile



Driver bolt nut directly into holes



Tighten the cover on the Mounting plate