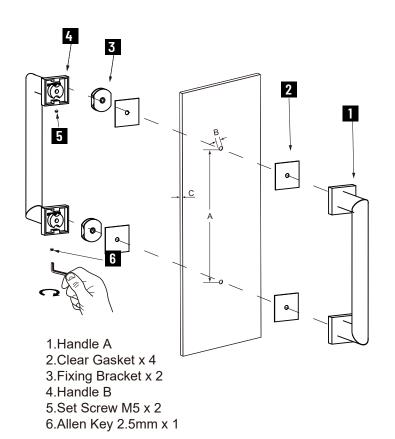
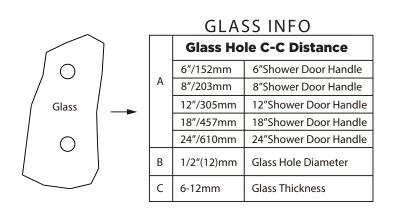
## KARTNERS

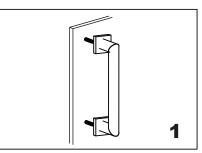
## MADRID COLLECTION

DOUBLE SHOWER DOOR HANDLE

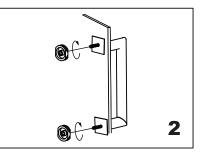
2627806/7808/7812/7818/7824



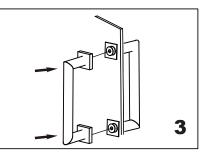




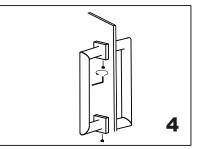
Install the handle A (bolt) through the glass holes,make sure the rubber gaskets are between handle&glass.



Screw in the fixing brackets into the handle bolts.



Add the handle B end caps on the fixing brackets, make sure the set screws holes in the bottom.



Fix the set screws on the end caps,tighten it to avoid loose from fixing brackets.