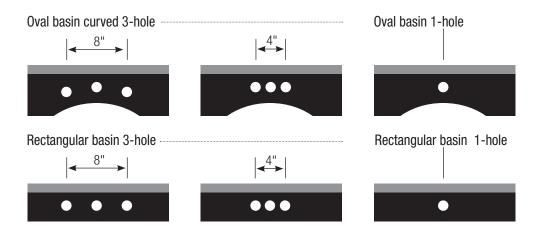
## STRASSER woodenworks

# Granite & Quartz Vanity Tops with Backsplash Undermount basin(s) included & installed Optional side splashes are available

Tops are 3cm (approx.  $1\frac{1}{4}$ ") thick. Back- and side- splashes 3cm (approx.  $1\frac{1}{4}$ ") thick and 4" tall. Faucet holes:  $1\frac{3}{8}$ " diameter. Drain holes:  $1\frac{3}{4}$ "diameter.

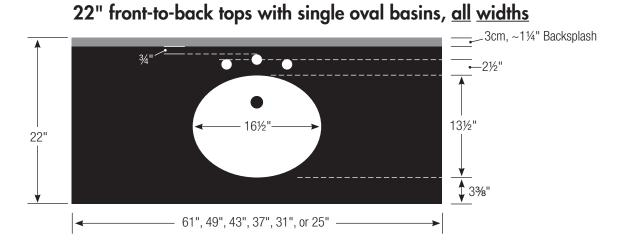


#### Page

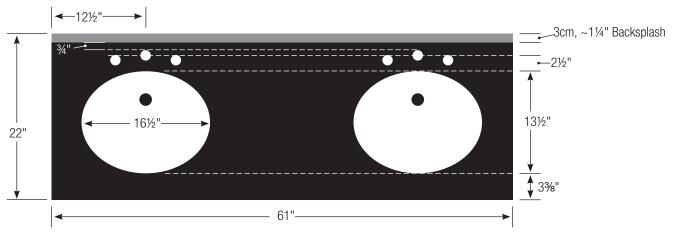
- 2 22" front-to-back tops with single oval basins, all widths 22" deep tops with double oval basins, 61" wide
- **3** 22" deep tops with single rectangular basins, all widths 22" deep tops with double rectangular basins, 61" wide
- **4** 19" front-to-back tops with single oval basins, all widths 19" deep tops with double oval basins, 61" wide
- **5** 19" deep tops with single rectangular basins, all widths 19" deep tops with double rectangular basins, 61" wide

See last page for undermount basin specifications





## 22" deep tops with double oval basins, <u>61" wide</u>

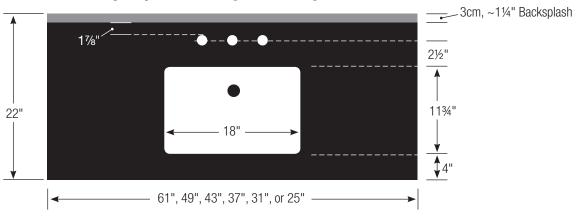


Faucet holes 1%" Drain holes 1%"

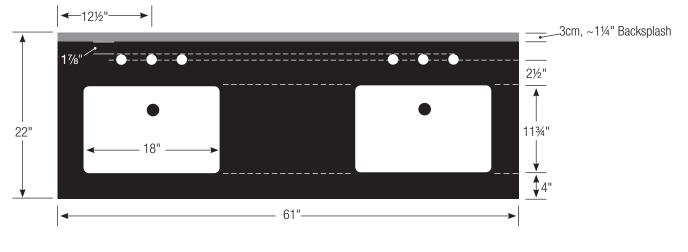
See last page for undermount basin specifications



## 22" deep tops with single rectangular basins, all widths



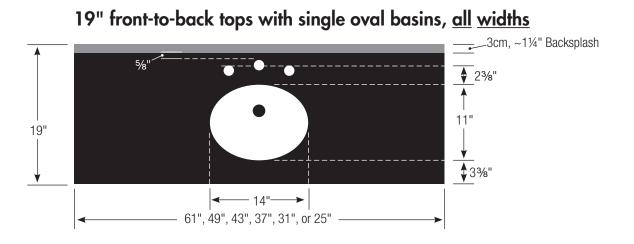
## 22" deep tops with double rectangular basins, <u>61" wide</u>



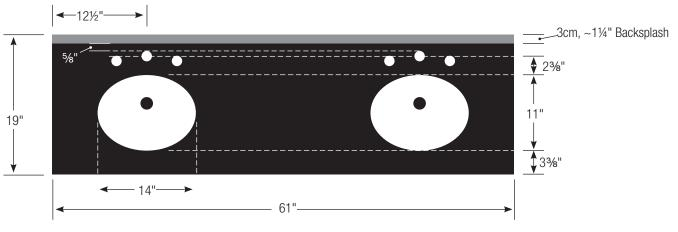
Faucet holes 1%" Drain holes 1¾"

See last page for undermount basin specifications





## 19" deep tops with double oval basins, <u>61" wide</u>

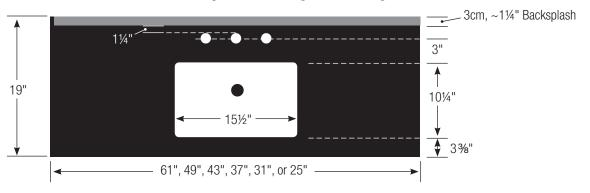


Faucet holes 1%" Drain holes 1¾"

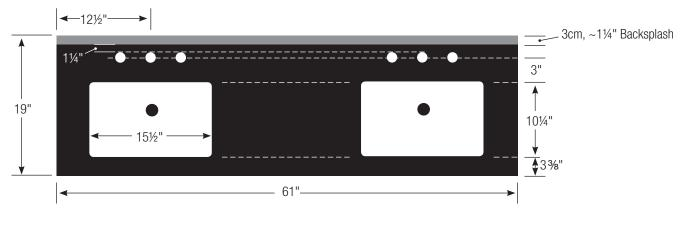
See last page for undermount basin specifications



#### 19" front-to-back tops with single rectangular basins, all widths



## 19" deep tops with double rectangular basins, <u>61" wide</u>



Faucet holes 1%" Drain holes 1¾"

See last page for undermount basin specifications



### Undermount basins for Granite & Quartz vanity tops

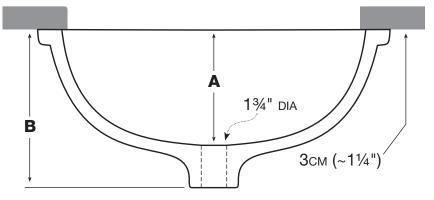
#### **UNDERMOUNT BASIN SPECIFICATIONS**

#### 22" front-to-back tops with single or double oval basins

Inside dimensions: 17½" X 14¼" Outside dimensions: 19¼" X 16" A=6½" B=8"

#### 19" front-to-back tops with single or double oval basins

Inside dimensions: 14<sup>3</sup>/<sub>4</sub>" X 11<sup>3</sup>/<sub>4</sub>" Outside dimensions: 16<sup>3</sup>/<sub>4</sub>" X 13<sup>3</sup>/<sub>4</sub>" A=5<sup>3</sup>/<sub>4</sub>" B=7<sup>1</sup>/<sub>4</sub>"



#### 22" front-to-back tops with single or double rectangular basins

Inside dimensions: 19" X 12½" Outside dimensions: 21" X 14½" A=6¾" B=8¾"

#### 19" front-to-back tops with single or double rectangular basins

Inside dimensions: 16" X 10<sup>3</sup>/4" Outside dimensions: 18" X 12<sup>3</sup>/4" A=6" B=7<sup>1</sup>/<sub>2</sub>"

